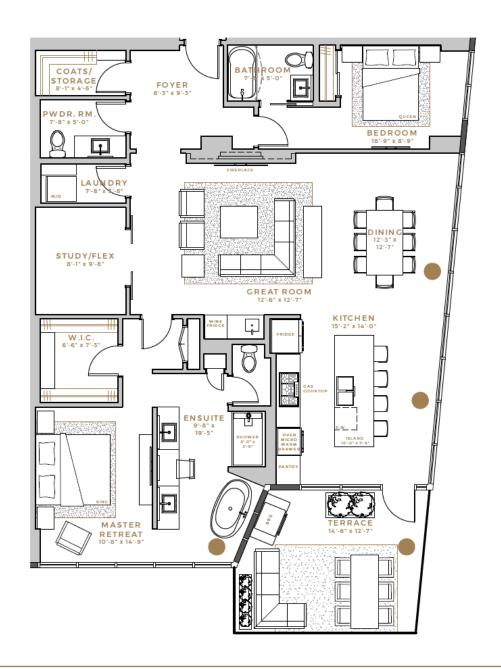
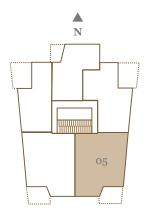
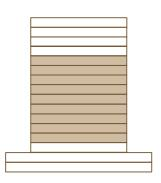


05 – UPPER EAST SIDE







Interior	1,648 sq.ft.
Terrace	205 sq.ft.
Bedrooms	2+D
Bathrooms	2.5
Exposure	SE

r square footage and dimensions are based on preliminary architectural drawings surements. All measurements are estimated and may vary from the final.