

ENTERTAIN IMPRESSION 26

3 BEDROOMS | 2.5 BATHS | 2,429 SQ. FT. | 26' POCKET

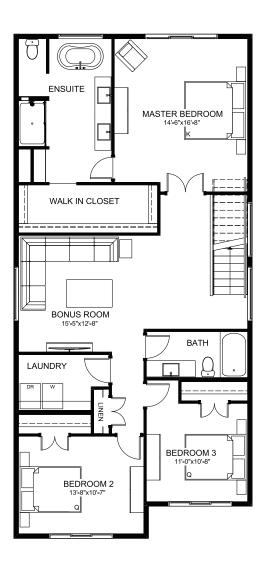
MAIN FLOOR

1,079 SQ. FT.

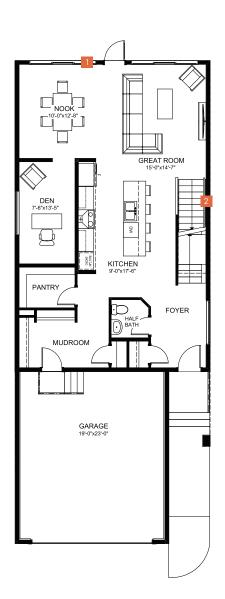


UPPER FLOOR

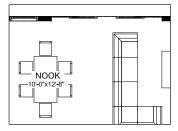
1,350 SQ. FT.



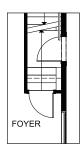




MAIN FLOOR OPTIONS

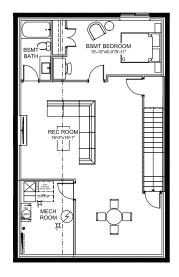


Vantage Patio Door



2 Side Entry

OPTIONAL BASEMENT DEVELOPMENT 870 sq. ft.



UPGRADE BASEMENT DEVELOPMENT TO SECONDARY SUITE 870 sq. ft.

